

# Extension card fitting guide for the central unit:



## EC standards:

The 2-door extension card fitted to an INTRATONE central unit complies with the R&TTE 1999/5/CE directive: electrical safety standard EN 60950(2001) applied, EMC standard EN 301 489-3 (2002) applied, radio standard EN 300 220-3 (2001) applied.

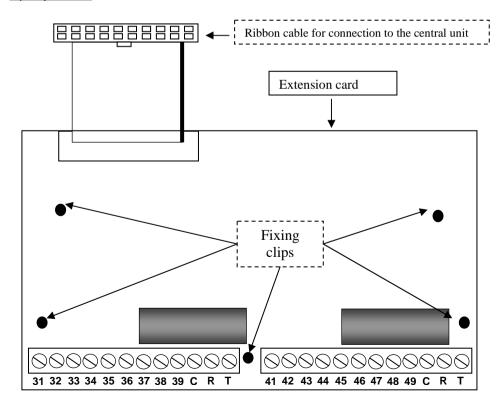
## Commercial references:

The 2-door extension card can be used with INTRATONE central units.

#### Important note:


Before connecting the extension card, ensure that the central unit has been turned off. Any connection made while the central unit is on may result in malfunctions which will not be covered by the manufacturer's warranty.

## Physical presentation:

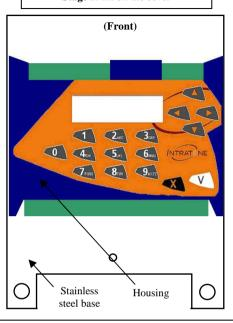


Fitting procedure:

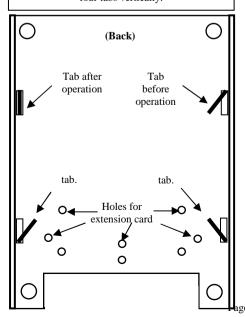
**Stage 1**: unscrew the hood's 2 screws



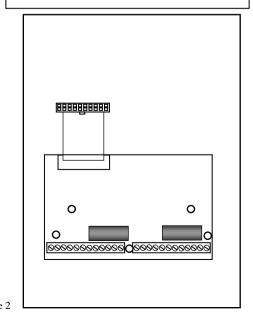
Stage 2: lift off the cover



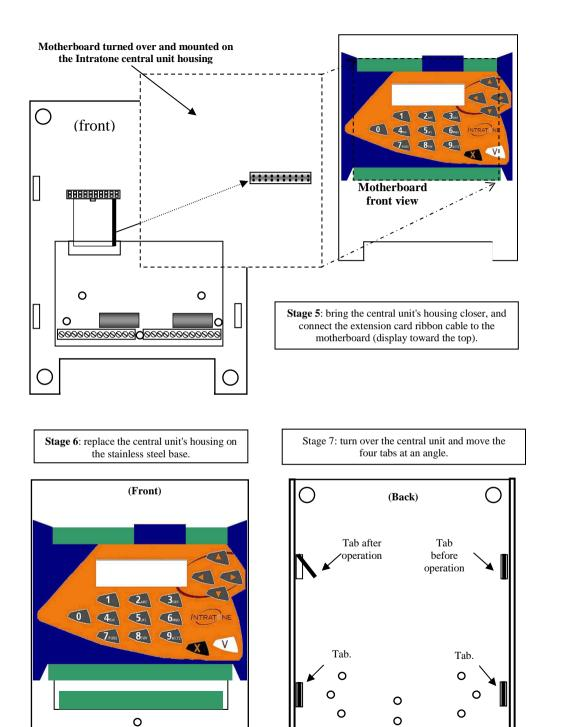
**Stage 3**: turn over the central unit and move the four tabs vertically.

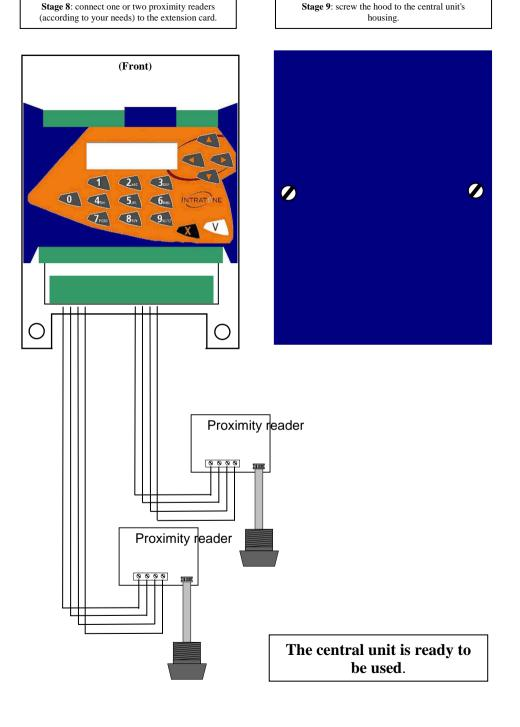


Stage 4: withdraw the central unit's housing, turn over the stainless steel base then insert the extension card's four clips into the four holes in the base.



EN-V231-0024-AB





Page 4